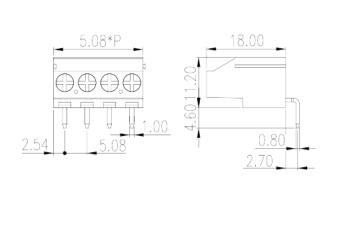


EHK508R-XXP

PCB Terminal Blocks > PCB Terminal Blocks

Date:2024-05-06Version:V1





The web catalog is for reference only. Dinkle remains the right of product modification and engineering change of the design.

The final product is made according to engineering drawing.

Product Description

Pitch: 5.08mm, 300V, 25A

General information

Short description	PCB Terminal Blocks, Screw Connection
Category	PCB Terminal Blocks
Pitch (mm)	5.08
Color	Green (default)
Connection method	Screw Connection
Type of locking	Without
Length (mm)	5.08*(P-1)+5.08
Width (mm)	18
Height (mm)	11.2
Pin demensions (Thickness x Width)(mm)	0.8x1.0
PCB hole diameter (mm)	1.6
Number of positions	02P~16P
Level	Single level

Material information

Insulation material	PA
---------------------	----



Insulation material group	I
Flame retardant rating , compliant with UL94	V0
Insulation resistance	□500MΩ at DC 500V
Conductor material	COPPER ALLOY
Plating of conductor surface	Tin PLATED
Connection data-IEC	
Rated voltage (V)	320
Rated current (A)	24
Rated voltage (II/2)(V)	630
Rated voltage (III/2) (V)	320
Rated voltage (III/3)(V)	320
Rated impulse voltage (II/2)(KV)	4
Rated impulse voltage (III/2)(KV)	4
Rated impulse voltage (III/3)(KV)	4
Conductor cross section solid. min (mm²)	0.5
Conductor cross section solid.max (mm²)	2.5
Conductor cross section stranded. min (mm²)	0.5
Conductor cross section stranded. max (mm²)	2.5
Conductor cross section flexible, with min ferrule without plastic sleeve (mm²)	0.5
Conductor cross section flexible, with max ferrule without plastic sleeve (mm²)	1.5
Conductor cross section flexible, with min ferrule with plastic sleeve (mm²)	0.5
Conductor cross section flexible, with max ferrule with plastic sleeve (mm²)	1.5
2 conductors with same cross section, solid, min (mm²)	0.5
2 conductors with same cross section, solid, max (mm²)	1.5
2 conductors with same cross section, stranded, min (mm²)	0.5
2 conductors with same cross section, stranded, max (mm²)	1.5
2 conductors with same cross section flexible, with min ferrule without plastic sleeve (mm²)	0.5
2 conductors with same cross section flexible, with max ferrule without plastic sleeve (mm²)	1
2 conductors with same cross section flexible, min twin ferrules with plastic sleeve (mm²)	0.5

2 conductors with same cross section flexible, max twin ferrules with plastic sleeve (mm²)	1	
Screw thread	M2.5	
Slotted screwdriver size (Blade thickness x Width)(mm)	0.6x3.5	
Rated torque (N.m)	0.4	
Stripping Length (mm)	7~8	
Connection data-UL		
Rated voltage (UL/CUL Group B)(V)	300	
Rated current (UL/CUL Group B)(A)	25	
Rated voltage (UL/CUL Group C)(V)	300	
Rated current (UL/CUL Group C)(A)	25	
Rated voltage (UL/CUL Group D)(V)	300	
Rated current (UL/CUL Group D)(A)	10	
Min. solid wire connection (AWG) acc. to UL/CUL	24	
Max. solid wire connection AWG acc. to UL/CUL	12	
Min. stranded wire connection AWG acc. to UL/CUL	24	
	12	
Max. stranded wire connection AWG acc. to UL/CUL	12	
Environment & Safety	12	
	YES	
Invironment & Safety		
Environment & Safety Finger protection (YES or NO)	YES	
Environment & Safety Finger protection (YES or NO) Operating temperature. max (°C)	YES 120	
Environment & Safety Finger protection (YES or NO) Operating temperature. max (°C) Operating temperature. min (°C)	YES 120	
Environment & Safety Finger protection (YES or NO) Operating temperature. max (°C) Operating temperature. min (°C) JL Recognized	YES 120 -40	
Environment & Safety Finger protection (YES or NO) Operating temperature. max (°C) Operating temperature. min (°C) JL Recognized Wire Range (Group B)(AWG)	YES 120 -40	
Environment & Safety Finger protection (YES or NO) Operating temperature. max (°C) Operating temperature. min (°C) JL Recognized Wire Range (Group B)(AWG) Rated voltage (Group B)(V)	YES 120 -40 24~12 300	
Environment & Safety Finger protection (YES or NO) Operating temperature. max (°C) Operating temperature. min (°C) JL Recognized Wire Range (Group B)(AWG) Rated voltage (Group B)(V) Rated current (Group B)(A)	YES 120 -40 24~12 300 25	
Environment & Safety Finger protection (YES or NO) Operating temperature. max (°C) Operating temperature. min (°C) JL Recognized Wire Range (Group B)(AWG) Rated voltage (Group B)(V) Rated current (Group B)(A) Wire Range (Group C)(AWG)	YES 120 -40 24~12 300 25 24~12	
Environment & Safety Finger protection (YES or NO) Operating temperature. max (°C) Operating temperature. min (°C) JL Recognized Wire Range (Group B)(AWG) Rated voltage (Group B)(V) Rated current (Group B)(A) Wire Range (Group C)(AWG) Rated voltage (Group C)(V)	YES 120 -40 24~12 300 25 24~12 300	
Environment & Safety Finger protection (YES or NO) Operating temperature. max (°C) Operating temperature. min (°C) JL Recognized Wire Range (Group B)(AWG) Rated voltage (Group B)(V) Rated current (Group B)(A) Wire Range (Group C)(AWG) Rated voltage (Group C)(V) Rated current (Group C)(A)	YES 120 -40 24~12 300 25 24~12 300	

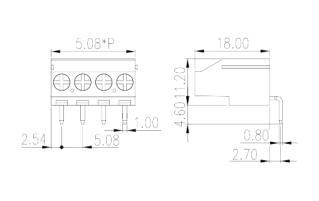


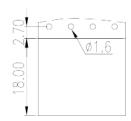
Rated current (Group B)(A)	25
Wire Range (Group C)(AWG)	24~12
Rated voltage (Group C)(V)	300
Rated current (Group C)(A)	25

VDE Approval

Wire Range (mm²)	0.5~2.5
Rated voltage (V)	250
Rated current (A)	24

Drawings





Approvals







